KBL SMS Verification Status

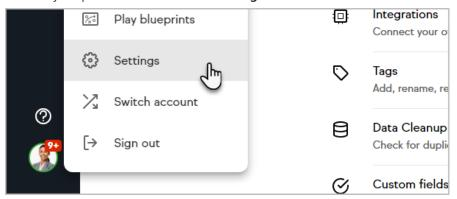
This article applies to:

- 1. Check KBL verification status
- 2. List of status descriptions and what they mean:

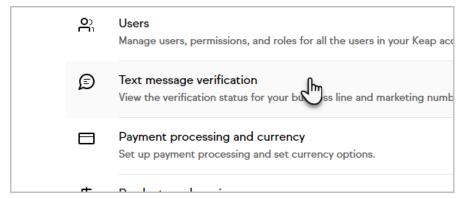
Check KBL verification status

To check verification status of your Keap Business Line number, follow these steps:

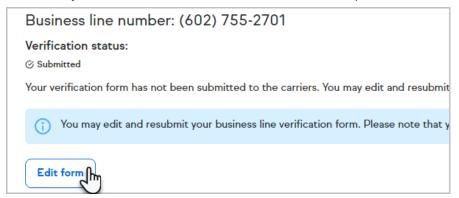
1. Click on your profile icon and chooseSettings



2. Click on the Text message verification section



3. From here, you can view the current status of the verification process



List of status descriptions and what they mean:

- **Not Verified** = We have not received any verification information yet, please fill out the form
- **Submitted (Not Grayed Out)** = Waiting on the upstream carrier to review the submission, Edits are allowed at this time
- **Pending** = The upstream carrier is reviewing the information, and no edits are allowed at this time
- **Rejection** = The carrier has rejected the verification application and customer support will have to assist if its a minor error that can be edited, or if it's a hard rejection due to content policies listed HERE