Broadcast - managing drafts%

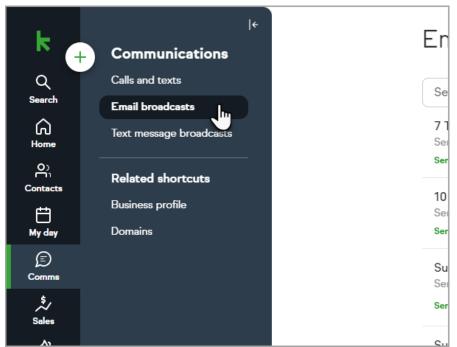
This article applies to:

Follow the steps below to manage your sent, scheduled, and drafted broadcast emails.

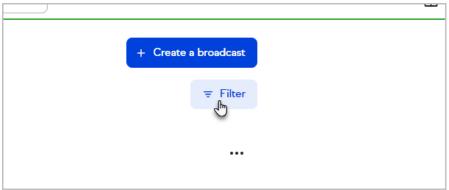
Pro-Tips!

- Currently, there is no way to bulk delete broadcast drafts. This will be addressed in a future update
- A sent email cannot be deleted as the data is tied to the contact record.

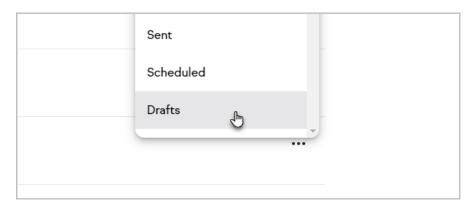
 This too will be addressed in a future update
- 1. Go to Comms > Email broadcasts from the left hand navigation.



2. Click the Filter button.



3. Select Drafts.



4. From the multiple dots you can Edit, or delete a draft.

